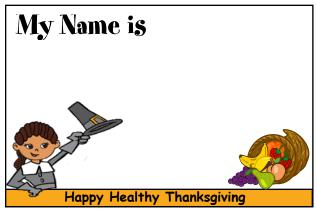

## Happy Healthy Thanksgiving Place Cards

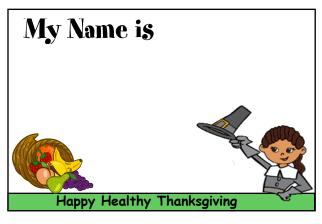

















## Happy Healthy Thanksgiving Table Name Cards Activity

Create your personalized Table Name Cards for Thanksgiving activity for Kids.

## Supplies:

- •Construction paper
- Colored Markers
- Scissors
- •Glue or Paste or Double-sided tape

## Instructions:

- •Print the sheet with the place cards. To save paper, set the printer to print the first page only.
- •Cut out the place cards. Use heavy paper if you have it.
- •Cut out a rectangular shape (about  $3.5 \times 2.75$  inches is good) from construction paper so that it is larger than the place card.
- •Paste or tape the colored place card to the construction paper
- •Using the markers, write in your guests name
- •Place name cards on each plate.

